Keysight Technologies CSA Spectrum Analyzer N1996A

Technical Overview





Traditional Keysight quality and reliability with the performance you need, the convenience you want, and the price you can afford...

Exceptional performance...anytime, anywhere

Frequency coverage

Frequency range: 100 kHz to 3 or 6 GHzSignal source: 10 MHz to 3 or 6 GHz

- Preamplifier to 3 or 6 GHz

Performance

- DANL: -156 dBm/Hz, normalized to 1 Hz

- Best-in-class dynamic range with +18 dBm TOI

- Overall amplitude accuracy: ±0.5 dB

Compact Design

- Weight: 7.5 kg with built-in signal source, preamplifier, and VSWR bridge

- Battery life: 2 hours (typical)

Features

- Brightest, highest resolution display in its class (21 cm XGA, 1024 x 768)

- 1 dB electronic step input attenuator

 10 Hz to 5 MHz RBW standard, 10% adjustable to 200 kHz, 1 Hz to 50 MHz VBW

- USB and LAN standard

The Keysight CSA Spectrum Analyzer

A general purpose spectrum analyzer is the engineer's most flexible test tool. The Keysight Technologies, Inc. CSA spectrum analyzer extends that flexibility with its performance. ease-of-use, and unprecedented reliability.

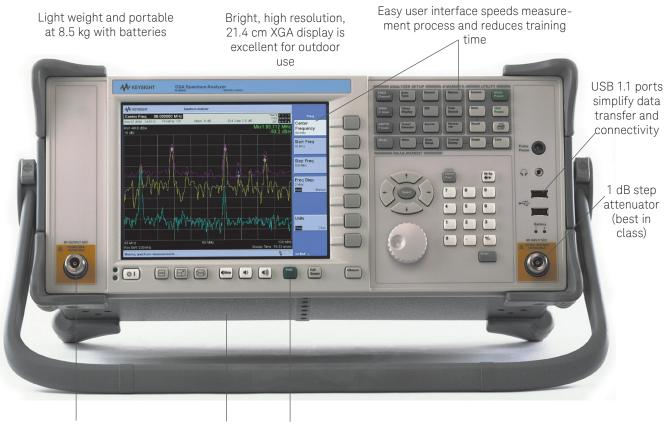
Performance and quality you expect at a price you can afford

The Keysight CSA spectrum analyzer brings a level of performance not seen previously in a compact spectrum analyzer. The highest dynamic range in its price class is achieved with unmatched distortion performance, substantial noise performance, and standard 10 Hz resolution bandwidth. The instrument also offers overall amplitude accuracy of ±0.5 dB. Now you get all of this capability and more, with excellent reliability and low service and support costs.

Ease-of-use means greater efficiency

The user interface is designed to give expert users access to all of the power of the Keysight CSA. Logically grouped hard keys, soft keys, and menus allow intuitive control of parameters like input attenuation, bandwidth, and detector type. Features such as auto-tune, auto-scale, auto-range,

1 dB step attenuator, built-in preamp, and onboard help make the Keysight CSA easy to use even for non-experts.



Signal source enables system, cable, and component measurements

Shallow depth of 25 cm Built-in help (with bumpers) conserves bench space

VSWR bridge is built-in, reducing the complexity of stimulus/response measurements

Built-in preamplifier increases sensitivity Traditional Keysight quality and reliability with the performance you need, the convenience you want, and the price you can afford...

Easy to upgrade


Unique among our products, each Keysight CSA spectrum analyzer comes with options installed, ready to be activated. This allows for easy upgrades, enabling users to reconfigure the instrument as needs change. Signal source and preamplifier upgrades may require service center calibration.



Connectivity is simple

Transport data to a PC easily via USB memory device. Download firmware upgrades from the Web into the instrument. Remotely control your instruments using SCPI commands over a 100 base-T LAN.

Accurate, Rugged, Dependable, and Flexible




The Keysight CSA is optimized for manufacturing with its combination of high performance, modern connectivity, and the industry's best reliability.

The instrument was designed for fast sweep speeds in narrow resolution bandwidths and fast in-channel measurements, as well as the highest achievable dynamic range in its price class. Remote control via 100 Base T LAN and SCPI reduce the complexity and time to develop automation software, enhance compatibility with existing systems, and reduce training time for manufacturing staff. All of these attributes are designed to reduce cost-of-test, while the excellent reliability assures the lowest overall cost of ownership.

Now you can afford the excellence of a Keysight spectrum analyzer at each engineer's bench!

You get true Keysight performance with TOI of +18 dBm, 10 Hz minimum RBW (1 Hz minimum VBW) with 10% adjustability, and 1 dB step attenuator. The large, bright, 21 cm, 1024 x 768 pixel, XGA display (best-in-class), convenient form factor, and straightforward portability of data with a USB memory device make the Keysight CSA spectrum analyzer easy to use. Features like auto-tune and auto-scale ensure that newer users can quickly make use of this extensive performance and capability.





The Keysight CSA's field-ready features make it an ideal choice for installation and maintenance of today's complex communication systems.

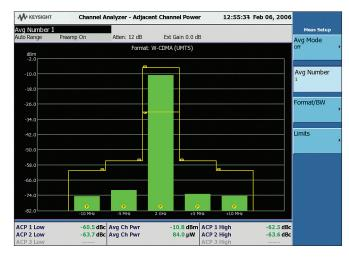
Weighing just 7.5 k (16.5 lbs) with rugged bumpers, and a comfortable, adjustable bail handle, the Keysight CSA spectrum analyzer is able to deliver powerful measurement capability where and when you need it. This analyzer has more than two hours of battery life and a bright, high-resolution display, perfect for use in the field. This instrument combines the functionality of a general-purpose spectrum analyzer, network analyzer, and power meter into a simple, easy-to-use package. The built-in VSWR bridge, optional internal signal source, and stimulus/ response measurement suite confirm the Keysight CSA spectrum analyzer as the best installation and maintenance solution in its price class.

The Keysight CSA brings the power of spectrum analysis to the teaching lab, enabling professors to easily communicate signal theory to their students.

Easy transformation between time and frequency domains simplifies the understanding of digital modulation formats. Built-in help and auto-setup features bring full spectrum analysis capability into the hands of aspiring experts. With the shallow form factor conserving valuable lab bench space, exceptional performance, and affordable price, the Keysight CSA spectrum analyzer is a sensible addition to undergraduate and technical teaching lab stations.



Measurements and Features



Communication channel measurements

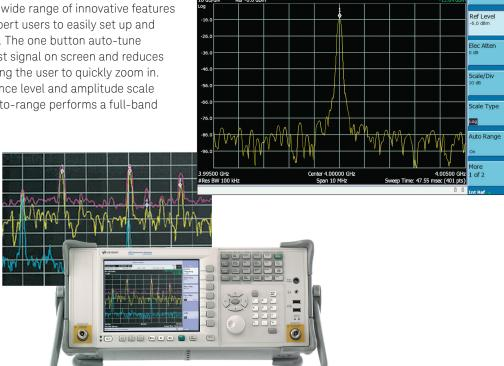
The Keysight CSA spectrum analyzer includes a number of communication system channel measurements, allowing users to accurately assess the performance of common wireless telephony and other channel-based communication systems and components. Using preset format-based or custom parameters, the operator can easily determine distortion levels and channel power using the adjacent channel power function. Similarly, the occupied bandwidth function quickly determines power and bandwidth of signals with complex modulation.

Ext Gain 0.0 dB

New general purpose features

The Keysight CSA offers a wide range of innovative features designed to assist non-expert users to easily set up and make valid measurements. The one button auto-tune function centers the largest signal on screen and reduces the frequency span, allowing the user to quickly zoom in. Auto-scale sets the reference level and amplitude scale for best signal viewing. Auto-range performs a full-band background sweep,

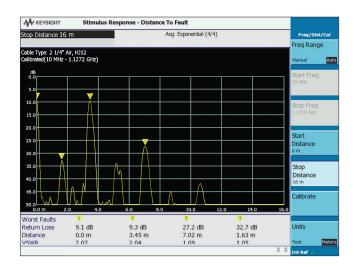
optimizing input attenuation and preamplifier settings, ensuring that offscreen signals are not compressing the RF stage, assuring accurate measurement results.



₩ KEYSIGHT Ref Level -6.0 dBm

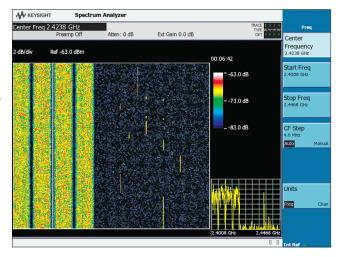
Return loss, cable fault, and insertion loss capabilities

The Keysight CSA's built-in signal source and VSWR bridge enable a powerful range of scalar measurements not commonly found in general purpose spectrum analyzers. With the stimulus/response measurement suite, the Keysight CSA spectrum analyzer can characterize active and passive single and dual-port devices such as cables, filters, amplifiers, multiplexers, antennas, and switches. Measurements included are 1 and 2 port insertion loss, return loss, and distance-to-fault. The combination of robust capabilities and spectrum analysis tools can greatly simplify and accelerate installation and maintenance of complex components and systems.



Use the spectrogram to analyze the stability of a signal over time, or to detect and identify signals interfering with the system of interest.

The spectrogram view is essentially a time capture of spectral activity that can be optimized to focus on an area of interest, detailing differences in the frequency and amplitude of spectral components as a function of time. A common use for spectrograms is in the identification and eradication of unwanted interference in communications systems. Spectrograms can also monitor the stability of a circuit or system over time, temperature, vibration, etc.



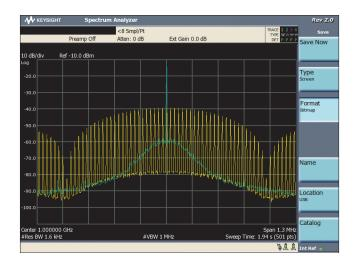
The Keysight CSA's optional modulation measurement suite provides functional and parametric analysis of AM and FM.

Whether you're making modulation depth or frequency deviation measurements for AM or FM devices, the Keysight CSA spectrum analyzer gives you the full range of metrics you need. The detailed measurement information – including deviation, modulation rate, distortion, SINAD, and carrier power – ensures a full understanding of the modulation characteristics. Both time domain and frequency domain views of the data allow you to analyze the signal quickly from different perspectives. The tune-and-listen option capability lets you hear the signal and classify it based on its audio qualities.



Analyze pulsed signals

The CSA clearly and easily displays pulsed signals in the frequency domain. You can measure the amplitude difference between a CW signal and a pulsed signal. The example to the right shows the Sinx/x of a pulsed signal along with the associated CW signal.



Specifications

•			
Frequency			
Range	100 kHz to 3 GHz (Option 503)		
	100 kHz to 6 GHz (Option 506)		
Frequency readout accuracy	± {frequency indication x frequency reference accuracy + 1% x span + 10% x RBW + 0.5 x [span/(sweep points -1)] + 1Hz}		
Internal reference accuracy	≤ ± 5 ppm/year (within 2 years of adjustment)		
Aging rate	≤ ± 2 ppm/year		
Temperature stability	≤ ± 1 ppm		
Resolution bandwidth (RBW)	10 Hz to 200 kHz in 10% steps, 250 kHz, 300 kHz, 510 kHz, 1 MHz, 3 MHz, 5 MHz		
Selectivity (60 dB/3 dB bandwidth ratio) Span > 0; RBW ≤ 200 kHz Span > 0; RBW ≥ 250 kHz Zero span; RBW ≤ 10 kHz	Digital, approximately Gaussian shape < 8.4:1 (nominal) < 4.5:1 (nominal) < 6.5:1 (nominal)		
Zero span; RBW ≤ 200 kHz Zero span	< 3:1 (nominal) 3 kHz to 5 MHz in 1, 3, 5 sequence, 250 kHz and 1.25 MHz		
Accuracy (RBW ≤ 200 kHz) (RBW = 250 kHz, 300 kHz, 1 MHz, 3 MHz)	< 2% zero span; < 7% span > 0 (nominal) < 4% zero span; < 4% span > 0 (nominal) 1 Hz to 8 MHz and 50 MHz (wide open)		
Video bandwidth (VBW)	1 Hz to 10 Hz in 1 Hz s		
Displayed average noise level (typical)	Preamp on 10 Hz RBW	Preamp off 10 Hz RBW	Preamp on norm to 1 Hz
500 MHz 1 GHz 2 GHz 3 GHz 4 GHz 5 GHz 6 GHz	-148 dBm -146 dBm -142 dBm -144 dBm -142 dBm -139 dBm -136 dBm	-130 dBm -128 dBm -124 dBm -130 dBm -128 dBm -125 dBm -122 dBm	-158 dBm/Hz -156 dBm/Hz -152 dBm/Hz -154 dBm/Hz -152 dBm/Hz -149 dBm/Hz -146 dBm/Hz
Phase noise	-85 dBc at 10 kHz offset (500 MHz to 2.5 GHz, typical) -124 dBc at 1 MHz offset (10 MHz to 2.2 GHz, nominal) -82 dBc at 10 kHz offset (2.5 to 6 GHz, typical)		
Sweep and trace update times			
Sweep and trace update times Sweep time setting range (zero span)	1 μs to 10 s*		
Remote sweep and trace transfer	ι με το το ε		
Span = 0 Span ≤ 100 MHz Span = 3 GHz	120 ms minimum 300 ms 1 sec		
Trace points	Settable 2 to 1001, 40	11 default	
Amplitude accuracy (20 to 30 °C)			
Overall amp accuracy (95% confidence)			
(20 to 30 °C, peak detector, preamplifier off, input signal 0 dBm to -50 dBm)	±0.5 dB 10 MHz to 1 G ±0.6 dB 1 GHz to 3 GH ±0.8 dB 3 GHz to 6 GH	łz	
Absolute amp accuracy at 50 MHz ref Frequency response (when RBW ≤ 200 kHz)	±0.4 dB ±0.7 dB 250 kHz to 10 ±0.4 dB 10 MHz to 1 0 ±0.6 dB 1 GHz to 2.7 0 ±0.7 dB 2.7 GHz to 3 0 ±1.1 dB 3 GHz to 6 GH	MHz SHz SHz SHz SHz z	
Scale fidelity	±0.2 dB (-10 to -80 dBm mixer level)		
RBW switching Attenuator switching	±0.3 dB ±0.2 dB (nominal)		

 $[\]ensuremath{^{*}}\xspace$ RBW dependent, refer to technical specifications for details

Specifications (continued)

Amplitude

Maximum average continuous power

(Attenuator ≥ 19 dB)

+33 dBm

Maximum DC 50 V dc

0 to 40 dB in 1 dB step Input attenuator range +13 dBm (nominal) 1 dB gain compression

Spurs and residuals

Third order intermodulation

TOI (third order intercept) +18 dBm nominal

+45 dBm (> 700 MHz): +30 dBm (< 700 MHz) Second order harmonic (SHI)

Input related spurs < -60 dBc (with exceptions, as noted in the technical specifications) Residuals < -90 dBm (with exceptions, as noted in the technical specifications)

Preamplifier 100 kHz to 3 GHz (Option P03) 100 kHz to 3 GHz (Option P06)

Gain 22 dB (nominal) < 2.7 GHz 18 dB (nominal) < 6 GHz

Stimulus/response suite 10 MHz to 3 or 6 GHz (N8995A Option SR3 or SR6)

General

Internal data storage

Display 2 MB for user states and traces Display 21.3 cm (8.4 inches), color, XGA TFT-LCD Weight with batteries 8.5 kg

Weight without batteries Dimensions without bumpers and handles 7.5 kg

Operating temperature 17.7 x 42.5 x 23.2 cm

Probe power output A/C power: 0 to 40 °C; battery power: 0 to 50 °C

+15 V at 150 mA -12 V at 150 mA

0 to 100%

EMI compatibility

CISPR 11, Class A Radiated emissions CISPR 11, Class A Conducted emissions

Input/output

RF input Type N, female (50 Ω) Signal source output Type N, female (50 Ω)

USB-A USB 1.1 (low power device only)

LAN 10/100 Base-T RJ-45 connector

Reference out BNC (female), 10 MHz, 0 dBm nominal

BNC (female), 1 MHz, 2.048 MHz, 4.95 MHz, 10 MHz, 13 MHz, 15 MHz, 19.6608 MHz, Reference in

0.5 Hz (even second clock), -5 to +10 dBm nominal

External trigger input BNC (female)

AM/FM modulation analysis

Demodulation bandwidth ≤ 5 MHz

Modulation rate range

100 kHz ≤ fc ≤ 10 MHz 20 Hz to 10 kHz 10 MHz ≤ fc ≤ 3/6 GHz 50 Hz to 200 kHz

AM demodulation Modulation depth

Modulation rate accuracy

Rate < 1 kHz

1 Hz nominal Rate ≥ 1 kHz < 0.1% nominal AM depth accuracy ± 3% of reading nominal

FM demodulation

Peak deviation

100 kHz ≤ fc ≤ 10 MHz Max 40 kHz 10 MHz \leq fc \leq 3/6 GHz Max 400 kHz

Modulation rate accuracy

Rate < 1 kHz 1 Hz nominal Rate < 1 kHz < 0.1 % nominal

Ordering Information

N1996A-503 CSA base box 3 GHz (batteries not included)
N1996A-506 CSA base box 6 GHz (batteries not included)
N1996A-P03 Preamp 3 GHz
N1996A-P06 Preamp 6 GHz
N8995A-SR3 Stimulus/response suite (3 GHz)
N8995A-SR6 Stimulus/response suite (6 GHz)
N1996A-271 Spectrogram
N1996A-SRK Stimulus/response cal. kit
N1996A-1CM Rack-mount kit
N1996A-1CP Rack-mount kit with handles
N1996A-BAT Battery pack (2 batteries)
N1996A-BCG External battery charger
N1996A-SCC Soft carrying case
N1996A-HTC Transit case (hard cover)
N1996A-ABA Manual hard copy (English)
N1996A-ABJ Manual hard copy (Japanese)
N1996A-AB2 Manual hard copy (Simplified Chinese)
N1996A-OBW Service documentation
N1996A-AFM AM/FM tune and listen

Configuration requirement notes

N8996A-1FP AM/FM demodulation metrics

The Keysight CSA spectrum analyzer includes documentation on a CD and an AC adapter.

- 1. The 3 GHz stimulus/response suite N8995A (Option SR3) requires a frequency range of 100 kHz to 3 GHz (Option 503).
- 2. The stimulus/response suite N8995A (Option SR6) requires a frequency range of 100 kHz to 6 GHz (Option 506).
- 3. The 3 GHz preamplifier (Option P03) is for use with the 100 kHz to 3 GHz frequency range (Option 503).
- 4. The 6 GHz preamplifier (Option P06) is for use with the 100 kHz to 6 GHz frequency range (Option 506).
- 5. The N1996A-HTC transit case is designed to be used with the N1996A-SCC soft carrying case.
- 6. N1996A-AFM AM/FM tune and listen is for both Option 503 and Option 506.
- 7. N8996A-1FP AM/FM Demodulation metric is for both Option 503 and Option 506.



External battery charger (batteries not included)



Battery pack (2 batteries)



Stimulus/response calibration kit recommended to improve the accuracy of the stimulus/response measurement suite (N1996A-SRK)



Transit case (hard cover)



Soft carrying case

Evolving Since 1939

Our unique combination of hardware, software, services, and people can help you reach your next breakthrough. We are unlocking the future of technology. From Hewlett-Packard to Agilent to Keysight.







myKeysight

myKeysight

www.keysight.com/find/mykeysight

A personalized view into the information most relevant to you.

http://www.keysight.com/find/emt_product_registration

Register your products to get up-to-date product information and find warranty information.

KEYSIGHT SERVICES Accelerate Technology Adoption. Lower costs.

Keysight Services

www.keysight.com/find/service

Keysight Services can help from acquisition to renewal across your instrument's lifecycle. Our comprehensive service offerings—onestop calibration, repair, asset management, technology refresh, consulting, training and more—helps you improve product quality and lower costs.



Keysight Assurance Plans

www.keysight.com/find/AssurancePlans

Up to ten years of protection and no budgetary surprises to ensure your instruments are operating to specification, so you can rely on accurate measurements.

Keysight Channel Partners

www.keysight.com/find/channelpartners

Get the best of both worlds: Keysight's measurement expertise and product breadth, combined with channel partner convenience.

www.keysight.com/find/n1996a

For more information on Keysight Technologies' products, applications or services, please contact your local Keysight office. The complete list is available at: www.keysight.com/find/contactus

Americas

Canada (877) 894 4414 Brazil 55 11 3351 7010 Mexico 001 800 254 2440 United States (800) 829 4444

Asia Pacific

Australia 1 800 629 485 800 810 0189 China Hong Kong 800 938 693 India 1 800 11 2626 0120 (421) 345 Japan 080 769 0800 Korea 1 800 888 848 Malaysia Singapore 1 800 375 8100 0800 047 866 Taiwan Other AP Countries (65) 6375 8100

Europe & Middle East

For other unlisted countries: www.keysight.com/find/contactus

Opt. 3 (IT)

0800 0260637



United Kingdom

(BP-9-7-17)

www.keysight.com/go/quality

Keysight Technologies, Inc. DEKRA Certified ISO 9001:2015 Quality Management System

